

Home Office Statistical Bulletin

The Research, Development and Statistics Directorate exists to improve policy making, decision taking and practice in support of the Home Office purpose and aims, to provide the public and Parliament with information necessary for informed debate and to publish information for future use.

Statistical Bulletins are prepared by staff in Home Office Statistics under the National Statistics Code of Practice and can be downloaded from both the UK Statistics Authority website and the Home Office Research, Development and Statistics website:

www.statistics.gov.uk www.homeoffice.gov.uk/rds

© Crown Copyright 2010 **ISSN 1358-510X**

British Citizenship Statistics United Kingdom, 2009

09/10

Philip Danzelman

27 May 2010

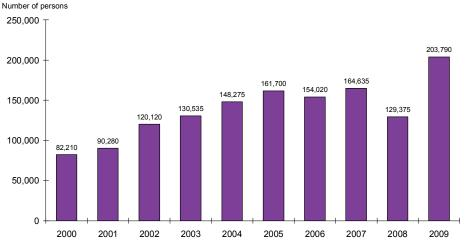
Main Points:

- Applications for British citizenship increased by 24 per cent in 2009 to 193,810.
- The total number of decisions made in 2009 rose by 55 per cent to 214,040. The number of decisions made, including grants and refusals in 2009 has recovered from the comparatively low level in 2008 when staff resources were temporarily transferred from decision-making to deal with administration of new applications.
- The number of persons granted British citizenship rose by 58 per cent to 203,790 in 2009.
- The main nationalities granted British citizenship were Indian,

Figure 1

- Pakistani, Bangladeshi and Philippine.
- 49 per cent of grants (99,475) were on the basis of residence, 26 per cent (52,625) marriage and 23 per cent (47,815) minor children.
- Refusals, withdrawals and applicants found to be already British made up 5 per cent of all decisions (10,250) in 2009.
- The number of persons attending a British citizenship ceremony increased by 62 per cent to 149,465 in 2009.
- 43 per cent of ceremonies (63,585) were held within Greater London





INTRODUCTION

This bulletin is the latest in a series beginning in 1984, prior to which statistics of grants of British citizenship were published in the form of annual Command Papers, the first of which reported data for 1962. This bulletin presents data for 2009, the latest annual series available. Information is provided in the form of this published bulletin and further supplementary web tables which are available at: http://www.homeoffice.gov.uk/rds/immigration-asylum-stats.html.

The British Nationality Act 1981 came into force on 1 January 1983 and replaced citizenship of the United Kingdom and Colonies with three separate citizenships, statistics on which are shown in the tables indicated below:

- British citizenship, for people closely connected with the United Kingdom, the Channel Islands and the Isle of Man (Tables 1-4);
- British overseas territories citizenship, for people connected with the British overseas territories (Table 5);
- British Overseas citizenship, for those citizens of the United Kingdom and Colonies without connections with either the United Kingdom or the British overseas territories (Table 5).

The Nationality, Immigration and Asylum Act 2002 amended the British Nationality Act 1981 and requires all successful applicants for British citizenship who are aged 18 or above to take an oath and pledge at a citizenship ceremony, unless exempted by the Home Secretary. The ceremony is organised by County Councils and Local Authorities within the United Kingdom and Gibraltar (Table 8)

Further information explaining the position from 1 January 1983 under the 1981 Act, and explaining some changes made by the British Overseas Territories Act 2002 is at: http://www.ind.homeoffice.gov.uk/policyandlaw/guidance/nationalityinstructions/

Data are extracted from the UK Border Agency administrative database, after caseworkers have entered data relating to the applications and decisions.

Figures for 2009 shown in this publication are provisional and subject to change.

What's new

This bulletin includes, for the first time, figures of the number of persons renouncing their British citizenship since 2002.

Also new to this year's publication are a range of tables, supplied in a supplementary group in Excel format, providing summary data as far back as is currently feasible. This includes grants of British citizenship from 1962 to 2009; applications and refusals from 1987 to 2009 and grants by previous nationality from 1983 to 2009.

Forthcoming publications

Provisional information on the statistics included in this bulletin are published on a quarterly basis in the 'Control of Immigration: Quarterly Statistical Summary, United Kingdom' bulletin.

The dates of forthcoming publications are pre-announced and can be found via the United Kingdom National Statistics Publication Hub: http://www.statistics.gov.uk/hub/index.html.

Further information

This publication has been prepared by the Home Office Statistics, part of the Science and Research group. Enquiries on this publication should be addressed to Migration Statistics, Green Park House, 2nd floor, 29 Wellesley Road, Croydon, CR0 2AJ (Tel: 020 8760 8274).

Press enquiries should be made to the Home Office Press Office, Peel Building, 2 Marsham Street, London, SW1P 4DF (Tel: 020 7035 4381).

Acknowledgements

Thanks to the following for their time and assistance with this publication: Ann Barber; Barry Bardwell-Snow; Richard Cheeseman; Patrick Collier; Jenny Croucher; Jill Dudley; Neil Griffith; Claire Howell; John Mensah; Sarah Telford; Mahesh Trivedi and Jane Whitehead.

This statistical bulletin is a National Statistics output produced to the highest professional standards and free from political interference. It has been produced by statisticians working in the Home Office Statistics Unit. The governance arrangements in the Home Office for statistics were strengthened on 1 April 2008 to place the statistical teams under the direct line management of a Chief Statistician, who reports to the National Statistician with respect to all professional statistical matters.

CONTENTS

Conventions used in figures and tables 5	ì
List of figures and tables 6	j
Summary flowchart – British citizenship8	;
Commentary	
Applications Received9)
Grants and Refusals9)
Basis of Grant1	0
Previous Nationality1	0
Grants by Age/Sex1	2
Other Grants of British citizenship	2
Renunciation of British citizenship1	2
Reasons for Refusal1	3
British citizenship Ceremonies	4
Tables 1	5
Explanatory notes and definitions2	2

CONVENTIONS USED IN FIGURES AND TABLES

Despite the care which is taken in collecting and collating all the information obtained, the figures are subject to the inaccuracies inherent in any large recording system and are not necessarily accurate to the last digit.

Most data have been rounded to the nearest 5, unless stated otherwise, to protect statistical confidentiality, and to indicate that data are not necessarily accurate to the nearest one.

The following symbols have been used in the tables:

- nil
- * 1 or 2 (used in tables where other figures have been rounded to the nearest 5)
- .. not available
- : not applicable

Data in some of the tables in this bulletin may not sum to the totals shown because they have been rounded independently.

Percentages

Percentages are generally given to the nearest percentage point.

Revisions to data

All the 2009 statistics produced on an annual basis are provisional and subject to change. On occasion data may be revised in the 2010 annual bulletin. It is not possible to evaluate whether the revisions will be upward or downward; but the reasons for revisions are likely to include:

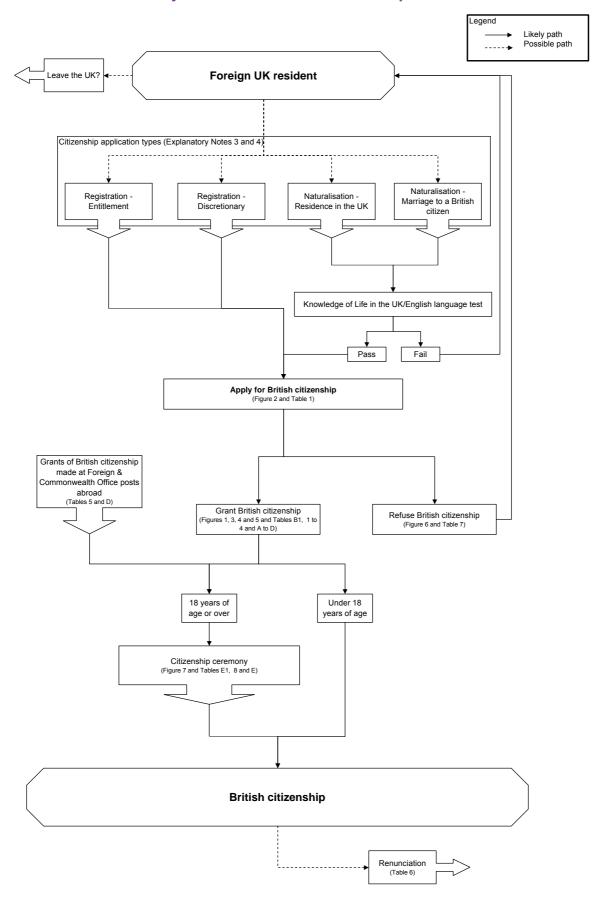
- late reporting of cases a small proportion of cases are not included when the statistics are calculated for the annual publication;
- the results of data cleansing exercises (data identified that cannot be included when the statistics are calculated for the annual publication because of missing or invalid values, the identification of duplicates in the data); and
- reconciliations with alternative sources of data which will identify cases not yet included in the statistics.

FIGURES AND TABLES BY TOPIC

Application	ns Received
Figure 2:	All applications received in the United Kingdom for British citizenship and other case types, 2000 to 20099
Table 1:	Applications for British citizenship received and decided in the United Kingdom, 2000 to 200915
Table A:	Applications and decisions summary; British citizenship in the United Kingdom, 1962 to 2009Supplementary tables
Grants and	Refusals
Figure 1:	Grants of British citizenship in the United Kingdom, 2000 to 2009Cover
Table 1:	Applications for British citizenship received and decided in the United Kingdom, 2000 to 200915
Table A:	Applications and decisions summary; British citizenship in the United Kingdom, 1962 to 2009Supplementary tables
Basis of G	rant
Figure 3:	Grants of British citizenship in the United Kingdom, by basis of grant, 2000 to 200910
Table 2:	Grants of British citizenship in the United Kingdom by basis of grant, 2000 to 200916
Table A:	Applications and decisions summary; British citizenship in the United Kingdom, 1962 to 2009Supplementary tables
Table B:	Grants of British citizenship in the United Kingdom in 2009 by country of previous nationality, type and category of grantSupplementary tables
Previous N	ationality
Figure 4:	Grants of British citizenship in the United Kingdom in 2009 by previous nationality grouped by region11
Table B1:	Grants of British citizenship in the United Kingdom: top 10 previous nationalities, 200911
Table 3:	Grants of British citizenship in the United Kingdom by previous nationality grouped by geographic region, 2000 to 2009
Table B:	Grants of British citizenship in the United Kingdom in 2009 by country of previous nationality, type and category of grantSupplementary tables

Table C:	Persons granted British citizenship in the United Kingdom by country of previous nationality, 1983 to 2009Supplementary tables
Grants by A	ge/Sex
Figure 5:	Grants of British citizenship in the United Kingdom in 2009, by age12
Table 4:	Grants of British citizenship in the United Kingdom by age, sex and geographic region of previous nationality, 200918
Other Grants	s of British citizenship
Table 5:	Other grants of British citizenship by type of citizenship, 2000 to 200919
Table D:	Other grants of British citizenship by type of citizenship, 1962 to 2009Supplementary tables
Renunciation	n of British citizenship
Table 6:	Renunciations of British citizenship in the United Kingdom, 2002 to 200919
Reasons for	Refusal
Figure 6:	Reasons for refusal of British citizenship 2009, by type of refusal13
Table 7:	Reasons for refusal of British citizenship by type of refusal and other outcomes, 2002 to 200920
British citize	nship Ceremonies
Figure 7:	Persons attending British citizenship ceremonies in 2009, by region of the United Kingdom14
Table E1:	Persons attending a British citizenship ceremony: top 10 authorities, 200914
Table 8:	Persons attending a British citizenship ceremony by region of the United Kingdom, 2004 to 200921
Table E:	Persons attending a British citizenship ceremony by region and authority, 2004 to 2009Supplementary tables

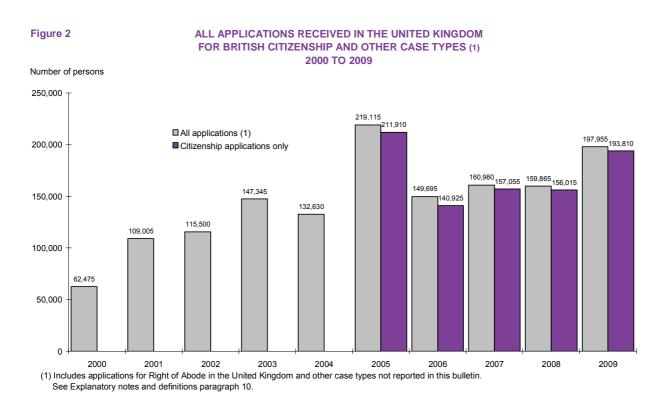
Summary flowchart - British citizenship



Applications Received (Table 1 and supplementary Table A)

The number of applications received for British citizenship in 2009 was 193,810 – a increase of 24 per cent compared to the previous year when 156,015 applications were received. Total applications received in 2009 are the 3rd highest recorded since data became available in 1987, exceeded only by 2005 and 1987. The exceptionally high figure of 294,445 in 1987 reflected large numbers of applications received under transitional provisions of the British Nationality Act 1981.

The increase in applications for British citizenship since 2001 may partly reflect increased grants of settlement to non EEA nationals since 2000. After a period of residence¹ those granted settlement, become eligible to apply for citizenship. New provisions for registration as a British citizen, introduced in the Nationality, Immigration and Asylum Act 2002², may also have contributed to the increase.



Grants and Refusals (Table 1 and supplementary Table A)

The total number of decisions made in 2009 rose by 55 per cent to 214,040 from 138,465 in 2008. The number of decisions made in 2009 has recovered from the comparatively low level in 2008 when staff resources were temporarily transferred from decision-making to deal with administration of new applications.

The number of persons granted British citizenship in 2009 was 203,790, a rise of 58 per cent on the previous year's figure of 129,375. Grants of British citizenship in the United Kingdom for 2009 are the highest since data was first published in 1962.

9

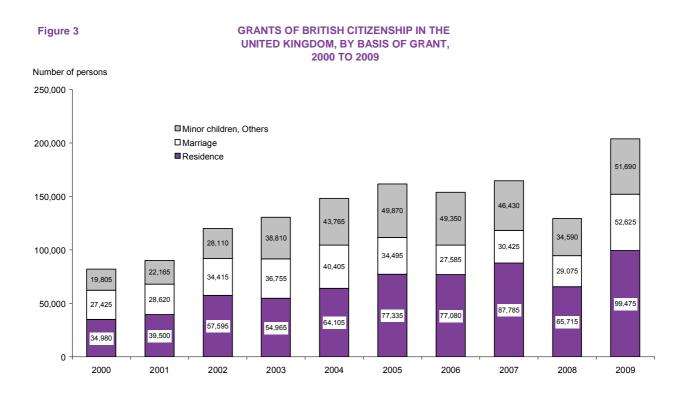
¹ See Explanatory notes and definitions paragraph 3 s.6(1) and s.6(2).

² See Explanatory notes and definitions paragraph 14.

In 2009 10,250 applications for British citizenship were refused, withdrawn or found to be already British, an increase of 13 per cent compared to 2008 (9,085). Refusals, withdrawals and applicants found to be already British made up 5 per cent of all decisions in 2009, 2 percentage points less than in 2008. The proportion of refusals and withdrawals has fallen from a peak in 1992 of 18 per cent (9,255), reflecting the introduction of application checking services leading to fewer incomplete or inappropriate requests.

Basis of Grant (Table 2 and supplementary Table A and B)

Residence in the United Kingdom continued to be the most frequent basis on which persons were granted British citizenship in 2009. The number of such grants was 99,475, 49 per cent of the total. The number of grants to persons on the basis of marriage to a British citizen was 52,625, 26 per cent of the total. The proportion based on residence (99,475) fell by 2 percentage points from the previous year, whilst that based on marriage (52,625) increased by 4 percentage points. Most of the remaining grants in 2009 (51,690) were to minor children³ which accounted for 23 per cent of the total.



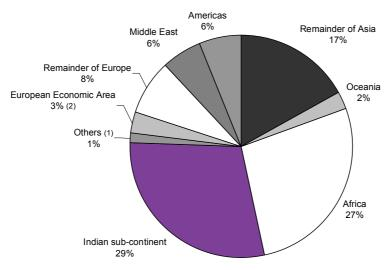
Previous Nationality (Table 3 and supplementary Table B and C)

Persons whose previous nationality was from countries in the Indian sub-continent constituted the largest single regional group with 29 per cent (59,520) of all grants in 2009, up 10 percentage points compared 2008. Africa accounted for 27 per cent (55,235) of grants, 5 percentage points less than 2008, and people from the Remainder of Asia 17 per cent (34,900). Grants made to people from the Remainder of Europe (i.e. outside the European Economic Area) were 8 per cent (15,955) of the total while the Americas and the Middle East accounted for 6 per cent each (12,880 and 11,615 respectively).

-

³ Children under the age of 18

Figure 4 GRANTS OF BRITISH CITIZENSHIP IN THE UNITED KINGDOM IN 2009 BY PREVIOUS NATIONALITY GROUPED BY REGION (Total number of persons 203,790)



- (1) Includes British Overseas Territories citizens (except from Gibraltar) and British Overseas citizens.
- (2) Includes British Overseas Territories citizens from Gibraltar.

All regions apart from the Middle East and almost all individual nationalities saw increases in the number of grants of British citizenship in 2009. The reduction in the Middle East reflects grants to people who were previously nationals of Iraq which decreased by 38 per cent in 2009 to 5,495 from 8,895 in 2008.

Table B1 Grants (1) of British citizenship in the United Kingdom: top 10 previous nationalities, 2009 (P)

		er of persons	
Previous country of nationality	2009		Percentage
	Number of	% of	change
	grants	total	2008/09
India	26,535	13%	124%
Pakistan	20,945	10%	122%
Bangladesh	12,040	6%	231%
Philippines	11,750	6%	118%
South Africa	8,365	4%	59%
Somalia	8,140	4%	14%
Zimbabwe	7,705	4%	35%
Turkey	7,205	4%	55%
Nigeria	6,955	3%	53%
China	6,335	3%	121%
Other previous nationalities	87,730	43%	27%
All grants (1)	203,705		58%

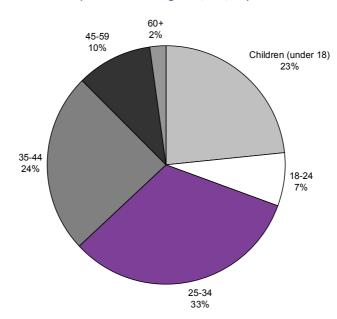
⁽¹⁾ See Explanatory notes and definitions paragraph 5. Excludes Gibraltar BOTC grants under section 5.

(P) Provisional figures.

Grants by Age/Sex (Table 4)

The majority of grants of British citizenship were to people aged between 25 and 34 accounting for 66,305 or 33 per cent of the total, the same proportion as in 2008.

The number of grants to female adults⁴ was 85,780 (42 per cent of the total), and 70,665 (35 per cent of the total) grants were made to male adults⁴. The rest (47,260) were to children.



GRANTS OF BRITISH CITIZENSHIP IN THE UNITED KINGDOM IN 2009, BY AGE Figure 5 (Total number of grants, 203,705)(1)

(1) Excludes 85 cases where age and sex analysis are not available

Other Grants of British citizenship (Table 5 and supplementary Table D)

1,200 people were granted British citizenship in 2009 under the British Nationality (Hong Kong) Act 1997; an increase of 41 per cent compared to 850 grants in 2008. This brought the total number of grants since 1997 under this Act to 8,200. This is in addition to 140,905 grants between 1991 to 1999 under the earlier 1990 Act and its associated Selection Scheme, under which key workers in Hong Kong and their spouses and dependants were granted British citizenship.

1,370 people were granted British overseas territories citizenship in the British overseas territories during 2009, 27 per cent more than the number of grants (1,080) in 2008.

Renunciation of British citizenship (Table 6)

Under the British Nationality Act 1981 it is possible for British citizens who are over 18 years of age⁵ and of full capacity to apply to renounce their nationality, although renunciation will only be granted where that applicant already has or is about to acquire citizenship of another country.

⁴ Persons aged 18 and over

⁵ Persons under 18 applying for renunciation who have been married are treated as having met the age requirement.

Further information on renunciation of British citizenship is available on the UK Border Agency web site: http://www.bia.homeoffice.gov.uk/britishcitizenship/givingupcitizenship/

570 people were granted renunciation of their British citizenship in 2009, an increase of 6 per cent compared to 535 people in 2008. Similar numbers of people have renounced their British citizenship in each year since 2003. The higher figure of 1,140 in 2002 was due to an increase in grants to nationals of Zimbabwe reacting to a change in that countries law regarding dual nationality.

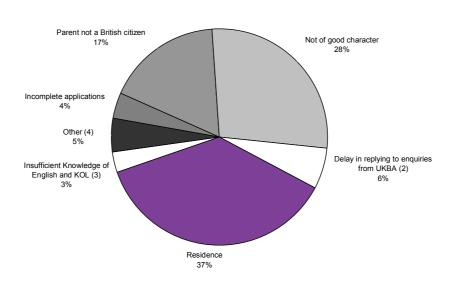
Reasons for Refusal (Table7)

There was a 13 per cent increase in the number of persons refused British citizenship in 2009⁶. This reflects the overall increase in decisions made.

Of the 9,900 refusal decisions made, 37 per cent (3,650) were refused on grounds that the applicant failed to fulfil a residence requirement. Refusals for this reason increased by 65 per cent compared to 2008 (2,220) and form the largest single category of refusal in 2009.

Of the remaining refusal decisions 28 per cent (2,745) were refused because the applicant was considered not to be of good character. Refusals for this reason increased by 3 per cent compared to 2008 (2,665). The increase in refusals of this type during the last 2 years is due to a change of policy from 1 January 2008⁷.

Figure 6 REASONS FOR REFUSAL OF BRITISH CITIZENSHIP 2009, BY TYPE OF REFUSAL (Total number of refusals 9,900)(1)



- (1) Excludes cases where the applicant was found to be British already, rejected applications and withdrawls
- (2) United Kingdom Border Agency.
- (3) Knowledge of life in the United Kingdom.

(4) Includes Oath not taken in time.

Refusals on grounds that the Oath of Allegiance was not taken in time (included in 'Other' within Figure 6) made up less than half of 1 per cent of total refusals.

In addition to applications refused, 285 applicants were found to already be a British Citizen and 130 applications were rejected for other reasons, including non-payment of fee.

See Explanatory notes and definitions paragraph 12.

 $^{^{6}}_{}$ Excluding withdrawals, persons found to be British already and rejected applications.

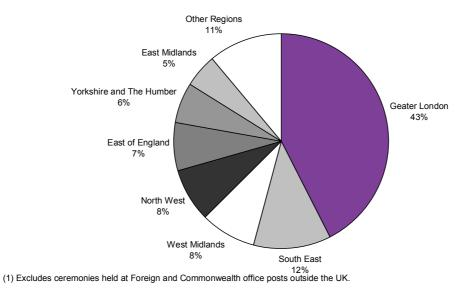
During 2009 65 applications were withdrawn by the applicant.

British citizenship Ceremonies (Table 8 and supplementary Table E)

In 2009 the number of persons who attended a British citizenship ceremony was 149,465, an increase of 62 per cent compared to 2008 (92,305), reflecting the increased number of applications granted in 2009.

Figure 7

PERSONS ATTENDING BRITISH CITIZENSHIP CEREMONIES
IN 2009, BY REGION OF THE UNITED KINGDOM (1)
(Number of people attending ceremonies, 149,465)



43 per cent of all ceremonies in 2009 (63,585), were held within Greater London compared to 46 per cent (42,280) in 2008. Authorities in the South East held the next highest number with

Table E1 Persons attending a British citizenship ceremony: top 10 authorities, 2009 (P)

17,255 (12 per cent) in 2009 rising from 9,815 (11 per cent) in 2008.

	, , ,	Number of person				
Authority (1)	2009					
	Ceremony Attended (1)	,				
Birmingham	5,275	4%	63%			
Newham	3,585	2%	51%			
Brent	3,305	2%	36%			
Ealing	3,225	2%	25%			
Manchester	3,135	2%	47%			
Enfield	2,930	2%	48%			
Southwark	2,855	2%	53%			
Tower Hamlets	2,820	2%	118%			
Barnet	2,775	2%	40%			
Surrey	2,700	2%	104%			
Other authorities	116,860	78%	64%			
All ceremonies (1)	149,465		62%			

⁽¹⁾ See table 8 for definition.

⁽P) Provisional figures.

Table 1 Applications for British citizenship received and decided in the United Kingdom, 2000 to 2009

Number of persons

	All applications	Applications	Decisions ta	ken (3)	Refused or
Year	received (1)	for British citizenship (2)	Grants (4)(5)	Refused or Withdrawn (6)	withdrawn as a % of all decisions
2000	62,475	:	82,210	6,785	8%
2001	109,005	:	90,280 (R)	9,530	10%
2002	115,500	:	120,120 (R)	8,330 (R)	6%
2003	147,345	:	130,535	10,555	7%
2004	132,630	:	148,275	13,820	9%
2005	219,115	211,910	161,700	16,640	9%
2006	149,695	140,925	154,020	15,310	9%
2007	160,980	157,055	164,635	15,630	9%
2008	159,865	156,015	129,375	9,085	7%
2009 (P)(F	197,955	193,810	203,790	10,250	5%

⁽¹⁾ Includes applications for Right of Abode in the United Kingdom and other case types not reported in this bulletin.

⁽⁴⁾ See Explanatory notes and definitions paragraph 10.

⁽²⁾ Includes applications for naturalisation and registration as a British citizen made in the United Kingdom.

⁽⁴⁾ See Explanatory notes and definitions paragraph 10.

⁽³⁾ Decisions taken may not relate to applications made in the same year.

⁽⁴⁾ See Explanatory notes and definitions paragraph 5.

⁽⁵⁾ Data from November 2001 include grants of British citizenship in the Channel Islands and Isle of Man.

⁽⁶⁾ Includes small numbers of applicants found to be British already.

⁽P) Provisional figures.

⁽R) Revised figures.

Table 2 Grants (1)(2) of British citizenship in the United Kingdom by basis of grant, 2000 to 2009

Number of persons Year of ΑII Residence Marriage (3) Minor Other (4) grant children grants 2000 82,210 34,980 27,425 19,160 645 2001 (R) 90,280 39,500 28,620 21,240 925 2002 (R) 120,120 57,595 34,415 26,320 1,795 2003 3.465 130,535 54,965 36.755 35.345 2004 148,275 64,105 40,405 38,415 5,350 2005 161,700 77,335 34,495 41,640 8,230 6,905 2006 154,020 77,080 27,585 42,445 2007 164,635 87,785 40,535 5,895 30,425 2008 129,375 65,715 29,075 30,830 3,755 203,790 2009 (P)(R) 99,475 52,625 47,815 3,875

⁽¹⁾ See Explanatory notes and definitions paragraph 5.

⁽²⁾ Data from November 2001 include grants of British citizenship in the Channel Islands and Isle of Man.

⁽³⁾ Includes Civil Partnership introduced from 5 December 2005 (See Explanatory notes and definitions paragraph 3 s.6(2)).

⁽⁴⁾ Includes British Overseas Territories citizens (before February 2002 known as British Dependent Territories citizens) from Gibraltar registered as British citizens under s.5 of the British Nationality Act 1981.

⁽P) Provisional figures.

⁽R) Revised figures.

Table 3 Grants (1)(2) of British citizenship in the United Kingdom by previous nationality grouped by geographical region, 2000 to 2009

									Numb	er of persons
Previous nationality grouped by geographical region	2000	2001 (R)	2002 (R)	2003 (R)	2004	2005	2006	2007	2008	2009 (P)(R)
European Economic Area (3)	1,695	1,670	1,585	2,270	4,180	4,090	3,745	5,880	3,955	6,835
Remainder of Europe	9,380	9,385	17,755	17,230	15,950	24,600	20,290	14,515	10,875	15,955
Americas	6,970	7,235	8,025	10,455	12,080	13,605	12,015	12,530	10,050	12,880
Africa	21,925	29,695	37,550	40,145	45,255	47,235	46,270	51,255	40,910	55,235
Indian sub-continent	22,145	23,705	26,685	29,700	33,455	30,380	29,100	24,885	24,900	59,520
Middle East	6,620	5,320	9,440	6,250	6,985	10,185	10,230	12,685	12,880	11,615
Remainder of Asia	9,215	8,710	15,510	13,330	16,125	22,050	24,285	35,640	21,085	34,900
Oceania	1,670	1,510	1,740	3,875	4,620	4,985	4,980	4,285	3,060	4,405
Other (4)	2,595	3,045	1,830	7,280	9,625	4,570	3,100	2,965	1,660	2,445
All grants	82,210	90,280	120,120	130,535	148,275	161,700	154,020	164,635	129,375	203,790

⁽¹⁾ See Explanatory notes and definitions paragraph 5.

⁽²⁾ Data from November 2001 include grants of British citizenship in the Channel Islands and Isle of Man.

⁽³⁾ Includes the 10 accession states from 2004, Bulgaria and Romania from 2007 and British Overseas Territories citizens (before February 2002 known as British Dependent Territories citizens) - from Gibraltar.

⁽⁴⁾ British Overseas Territories citizens (before February 2002 known as British Dependent Territories citizens) except from Gibraltar, British Overseas citizens, British subjects, British Protected Persons, stateless and nationality uncertain.

⁽P) Provisional figures.

⁽R) Revised figures.

Table 4 Grants (1) of British citizenship in the United Kingdom by age, sex and geographical region of previous nationality, 2009 (P)(2)

Number of persons Geographical Region of Total Children Total Adults by age group Grants Previous Nationality and Sex (under 18) Adults 18-24 25-34 35-44 45-59 60+ **All Nationalities** 24,230 70,665 27,885 Male 94,895 6,115 24,685 9,995 1,990 Female 23,030 85,780 8,955 2,515 108,805 38,420 25,165 10,720 Total (3) 203,705 47,260 156,445 15,065 66,305 49,855 20,715 4,505 **European Economic Area** Male 3,240 915 2,325 155 860 810 430 70 Female 3,590 860 2,735 170 1,270 875 360 55 Total 325 785 125 6,830 1,775 5,060 2,135 1,690 **Remainder Of Europe** 585 75 Male 7,300 1,745 5,560 605 2,610 1,685 95 Female 8,645 1,580 7,065 755 3,350 2,070 790 **Total** 15,945 3,325 12,625 1,360 5,965 3,755 1,375 170 **Americas** 5,440 1,280 280 1,410 1,530 730 210 Male 4.160 Female 7,435 1,340 6,095 395 2,235 2,145 1,075 245 **Total** 12,875 2,620 10,255 455 675 3,645 3,670 1,805 **Africa** Male 25,730 7,625 18,105 1,960 6,175 6,150 3,120 700 7,555 21,920 2,885 8,450 6,510 3,220 860 Female 29,475 **Total** 55,210 15,180 40,025 4,845 14,620 12,660 6,340 1,565 Indian sub-continent Male 28,030 6,225 21,805 1,380 9,880 7,525 2,570 455 Female 31,465 5,590 2,870 14,160 5,870 670 25,875 2,310 4,250 **Total** 59,500 11,815 47,680 24,040 13,395 4,875 1,120 Middle East Male 6,825 1,235 5,590 745 2,710 1,465 510 160 Female 4,790 1,095 3,690 585 1,615 945 405 145 **Total** 11,610 2,330 9,280 1,330 4,325 2,410 915 300 **Remainder Of Asia** Male 14,990 4,785 10,205 865 3,190 4,420 1,530 200 19,895 4,640 15,250 1,170 6,040 5,725 2,025 295 Female 9,425 9,230 **Total** 34,885 25,460 2,035 10,145 3,555 495 **Oceania** Male 2.145 275 1.870 30 755 775 255 50 960 695 250 Female 2,260 245 2,015 45 65 4,405 520 **75** 1,715 1,475 **505** 115 **Total** 3,885 Other Male 1,195 145 1,050 95 290 325 270 70 1,250 125 1,125 85 335 335 285 85 Female 2,445 270 175 625 660 555 155 **Total** 2,175

⁽¹⁾ See Explanatory notes and definitions paragraph 5.

⁽²⁾ Data include grants of British citizenship in the Channel Islands and Isle of Man.

⁽³⁾ Excludes 10 cases for which information on age is not available and 75 cases where sex is unknown.

⁽P) Provisional figures.

Table 5 Other grants of British citizenship by type of citizenship, 2000 to 2009

								I	Number of	f persons
Type of citizenship	2000	2001	2002	2003	2004	2005	2006	2007	2008	2009 (P)
British citizenship granted in the UK to residents of Hong Kong (1)(2)	350	365	175	175	80	150	570	780	850	1,200
British overseas territories citizenship granted in the British overseas territories (3)	560	630	515	1,355	1,215	1,355	1,630	2,025	1,080	1,370

⁽¹⁾ Includes persons of non-Chinese ethnic origin.

Table 6 Renunciations of British citizenship in the United Kingdom, 2002 to 2009

						ı	Number of	persons
	2002	2003	2004	2005	2006	2007	2008	2009 (P)
Renunciations of British citizenship	1,140	685	675	590	600	585	535	570

⁽P) Provisional figures.

⁽²⁾ Data prior to 2006 may undercount (see Explanatory notes and definitions paragraph 11).

⁽³⁾ Data supplied by Foreign and Commonwealth Office (FCO). The total in a year may include decisions made in a subsequent year.

⁽P) Provisional figures.

Table 7 Reasons for refusal of British citizenship by type of refusal and other outcomes, 2002 to 2009

	Number of decision						decisions	
Reason for refusal	2002	2003	2004	2005	2006	2007	2008	2009 (P)(R)
Incomplete applications (1)	560	610	825	1,310	1,595	930	530	445
Parent not a British citizen	530	775	1,100	1,670	2,160	2,535	1,305	1,690
Not of good character (2)	800	945	1,185	1,665	1,765	1,695	2,665	2,745
Delay in replying to enquiries from UKBA	1,270	1,755	1,600	2,160	1,955	2,230	820	585
Residence (3)	3,340	4,275	6,510	6,260	4,740	4,135	2,220	3,650
Oath not taken in time	70	115	185	340	105	40	35	25
Insufficient Knowledge of English and KOL (4)	:	:	:	235	500	2,365	610	265
Other (5)	365	500	710	895	790	795	550	490
Total refusals	6,925	8,975	12,120	14,530	13,610	14,725	8,735	9,900
British already (6)	1,225	1,395	1,500	1,860	1,440	660	265	285
Withdrawn (7)	180	185	200	250	255	245	90	65
Total refused or withdrawn	8,330	10,555	13,820	16,640	15,310	15,630	9,085	10,250
Rejected applications (8)	:	:	:	3,260	6,105	255	40	130

⁽¹⁾ Includes cases where the applicant has not paid the fee, submitted unacceptable documentation, late and improper applications.

⁽²⁾ Includes applicants who are considered a threat to national security.

⁽³⁾ Includes applicants who have not lived lawfully in the UK for the required period, have been in breach of the immigration laws, have been absent from the UK for more than 450 days or more than 90 days in the last 12 months.

(See Explanatory notes and definitions paragraph 3, s6(1) and s6(2)).

⁽⁴⁾ KOL = Knowledge of Life in the United Kingdom.

⁽⁵⁾ Includes cases where the applicant is not of full capacity, is under/over the age limit, is not married to a British citizen, has no qualifying connections and transitory period.

⁽⁶⁾ Prior to 2006 reflects cases where the applicant was already British and the application refused. From 2006 the figures include applications rejected (see Explanatory notes and definitions paragraph 6).

⁽⁷⁾ Reflects cases where the application was withdrawn by the applicant.

⁽⁸⁾ Applications rejected prior to consideration of the case (see Explanatory notes and definitions paragraph 6).

⁽P) Provisional figures.

⁽R) Revised figures.

Table 8 Persons attending a British citizenship ceremony by region of the United Kingdom, 2004 to 2009

	Numbe										
Region		Ceremony Attended (1)									
	2004	2005 (R)	2006 (R)	2007 (R)	2008 (R)	2009 (P)					
England				()		()					
North East	350	1,315	1,420	1,750	1,305	2,420					
North West	2,650	6,155	6,345	6,805	7,380	12,155					
Yorkshire and The Humber	1,925	4,635	4,785	4,870	6,100	9,355					
East Midlands	1,855	4,630	4,625	4,970	4,575	7,380					
West Midlands	2,655	7,080	7,820	7,785	7,810	12,615					
East of England	2,470	6,940	6,675	8,010	6,055	10,570					
Greater London	20,955	64,480	57,015	62,300	42,280	63,585					
South East	4,305	12,035	12,165	14,725	9,815	17,255					
South West	1,125	2,980	2,805	3,890	2,935	5,480					
Total (England)	38,290	110,250	103,660	115,105	88,260	140,820					
Scotland	880	2,425	2,280	2,835	2,130	4,440					
Wales	480	1,145	1,260	1,875	1,445	2,815					
Northern Ireland	70	280	225	550	275	1,065					
Channel Islands	40	70	105	80	80	70					
Isle of Man	5	90	80	95	110	140					
Gibraltar	-	40	-	85	*	115					
Total (United Kingdom) (2)	39,760	114,305	107,605	120,625	92,305	149,465					

⁽¹⁾ Relates to adults only (See Explanatory notes and definitions paragraph 9).

⁽²⁾ Excludes ceremonies held at Foreign and Commonwealth office posts outside the United Kingdom.

^{(3) 2004} data reflects ceremonies held for applications received and decided in that year. Applications received before 2004 were not required to attend a ceremony.

⁽P) Provisional figures.

⁽R) Revised figures.

Explanatory notes and definitions

Grants of British citizenship

- 1. The British Nationality Act 1981 came into force on 1 January 1983. Certain entitlements to citizenship, which had existed before 1 January 1983, were extended for a transitional period which, in most cases, ended on 31 December 1987.
- 2. The nationality (or in cases of dual nationality the main one) shown in the first column of Tables 3 and 4 is the birth nationality at the time of application.
- 3. The categories shown in Table 2 and Supplementary Table B relate to the section of the British Nationality Act 1981 under which citizenship was acquired. The following is a brief summary of the provisions of the relevant sections of the Act.
 - s.1(3) entitlement to registration of a minor born in the United Kingdom after 1 January 1983 when one of his/her parents later becomes a British citizen or becomes settled in the United Kingdom.
 - s.1(4) entitlement to registration of a person in the United Kingdom after 1 January 1983 who spent the first ten years of his/her life in the United Kingdom.
 - s.3(1) discretionary registration of a minor as a British citizen.
 - s.3(2) entitlement to registration of a minor less than one year old born outside the United Kingdom after 1 January 1983 (or outside the United Kingdom and the qualifying territories since 21 May 2002) to a parent who was a British citizen by descent.
 - s.3(5) entitlement to registration of a minor born outside the United Kingdom after 1 January 1983 (or outside the United Kingdom and the qualifying territories⁵ after 21 May 2002) to a parent who was a British citizen by descent where the minor and parents are resident in the United Kingdom or a qualifying territory⁵.
 - s.4A discretionary registration for adults and minors who are British overseas territories citizens by connection with a qualifying territory⁸.
 - s.4B entitlement to registration for British overseas citizens, British subjects and British protected persons who have no other citizenship or nationality.
 - s.4C entitlement to registration for certain people born after 7 February 1961 and before 1 January 1983 to mothers who were citizens of the United Kingdom and Colonies at the time of their birth.
 - s.4(2) entitlement to registration of a British overseas territories citizen, a British Overseas citizen, a British National (Overseas), a British subject or a British protected person resident in the United Kingdom.
 - s.4(5) discretionary registration on the grounds of Crown service in a British overseas territory of a British overseas territories citizen, a British Overseas citizen, a British National (Overseas), a British subject or a British protected person.

⁸ References to "qualifying territory" are references to the British overseas territories except for the Sovereign Base Areas of Akrotiri and Dhekelia (in Cyprus).

- s.5 entitlement to registration of a British overseas territories citizen from Gibraltar.
- s.6(1) naturalisation of an adult by virtue of 5 years residence in the United Kingdom or UK Crown service.
- s.6(2) naturalisation of an adult who is married to a British citizen by virtue of 3 years residence in the United Kingdom.
- s.7 transitional entitlements to registration of a Commonwealth citizen who was resident in the United Kingdom.
- s.8(1) transitional entitlement to registration of a woman still married since before 1983 to a man who became a British citizen on 1 January 1983.
- s.8(2) and 8(3) transitional discretionary registration of a woman married before 1983 to a man who either (a) became or would have become a British citizen but for his death (and they were no longer married) or renounced citizenship (and they were still married).
- s.9 transitional entitlement to registration of a minor less than one year old born abroad on or after 1 January 1983 who, if they had been born before 1 January 1983 and had been consularly registered, would have become a British citizen on 1 January 1983.
- s.10(1) entitlement to acquire British citizenship by a person who had renounced citizenship of the United Kingdom and Colonies before 1983.
- s.10(2) discretionary registration of a person connected with the United Kingdom who renounced citizenship of the United Kingdom and Colonies before 1983.
- s.13(1) entitlement to resume British citizenship by a person who has previously renounced it.
- s.13(3) discretionary registration of a person who has previously renounced British citizenship.
- Schedule 2 entitlement to registration of a stateless person.
- Schedule 8 relates to applications made before the commencement of the 1981 Act and provides that: (a) applications will continue to be decided in accordance with the provisions of the previous nationality Acts and (b) applicants, if successful, acquire the citizenship they would have acquired on 1 January 1983 if the application had been decided before 1983.
- 4. There are currently six forms of British nationality.

British citizens are the majority. They have that citizenship usually through: birth, adoption, descent, registration, or naturalisation; and have the right of abode in the UK.

British overseas territories citizens (BOTCs) – known as British Dependent Territories citizens before February 2002 - have that citizenship through a connection with a British overseas territory such as Gibraltar, St Helena etc. NB.

Hong Kong BDTCs lost that citizenship automatically on 1 July 1997 but may still hold another form of British nationality (see below).

British Overseas citizens (BOCs) are a smaller group connected with the former British colonies who, for the most part, did not acquire citizenship of the new country when it attained independence. Hong Kong BDTCs became BOCs on 1 July 1997 if they would otherwise have been stateless.

British Nationals (Overseas) (BN(O)s) are a separate sub-group of former Hong Kong BDTCs. The vast majority of British Nationals (Overseas) are ethnically Chinese who became Chinese on 1 July 1997. Although their BDTC status was lost on that date they are, as BN(O)s, entitled to hold a British passport.

British subjects (BSs) are a dwindling group of people who normally hold that status for either:

- (a) By virtue of their birth in Eire before 1 January 1949.
- (b) Because they were BSs before 1 January 1949 through a connection with a place which became a Commonwealth country on that date and, although they were potentially citizens of that country, did not acquire citizenship of that or any other country before 1 January 1983. Known as British subjects without citizenship before 1983, they would lose that status if they acquired another nationality.

British protected persons (BPPs) are a small group of persons who hold that status through a connection (normally birth) with a place which was either a UK protectorate, protected state, mandated or trust territory. In most cases, BPP status was lost if the place was part of a country which attained independence or if they acquired another nationality.

- 5. **Grants**: A positive outcome of an application for British citizenship prior to attending a citizenship ceremony by applicants over 18 years of age. At the ceremony, the applicant takes the Oath or Affirmation of allegiance to Her Majesty the Queen and the Pledge of loyalty to the United Kingdom. Children under 18 do not have to take the Oath/Affirmation or Pledge.
- 6. **Rejection**: In 2005 and 2006, new processes for rejecting applications, prior to any substantive consideration of the case, were introduced. These processes deal with situations where the applicant is found to be British already or whose application is not at the outset supported by the requisite evidence of entitlement to or qualification for British citizenship.
- 7. **Entitlement**: The applicant satisfied the conditions specified by the 1981 Act.
- 8. **Discretionary**: The success of the application depends, either in whole or in part, on the Secretary of State being satisfied on the basis of all the information at his disposal that it would be appropriate to grant it.
- 9. **Ceremony Attended**: A ceremony organised by County or Local Authorities for successful applicants over 18 years of age for British citizenship. At the ceremony the applicant takes the Oath or Affirmation of allegiance to Her Majesty the Queen and the Pledge of loyalty to the United Kingdom. Since 1 January 2004 this has been the final stage in the process of attaining British citizenship.

- 10. Reported figures of applications have previously included both British citizenship and Right of Abode in the UK as a Commonwealth national, although Right of Abode decisions are not included in the subsequent commentary or tables. From 2005 it has been possible to separately identify Right of Abode and British citizenship applications allowing the figures to be presented separately.
- 11. The figure relating to grants of British citizenship to residents of Hong Kong in the UK for 2006 is drawn from a new source of more complete data. It is understood that figures for 2005 and earlier years significantly under count grants of this type. There is therefore a discontinuity in the series between 2005 and 2006.
- 12. On 5 December 2007 the Home Secretary announced changes to the way that an applicant's good character will be assessed for the purposes of naturalisation and registration as a British citizen. The changes took effect as from 1 January 2008. Applications made on and after that date will normally be refused if the applicant has been convicted of a criminal offence and the conviction has not yet become 'spent' in accordance with the provisions of the Rehabilitation of Offenders Act 1974.
- 13. The state union of Serbia and Montenegro came to an end after Montenegro's formal declaration of independence on 3 June 2006 and Serbia's formal declaration of independence on 5 June 2006. Serbia and Montenegro are counted together due to the use of a single (Federal Republic of Yugoslavia) passport until 31 December 2009 when the Yugoslav passport will no longer be valid. After this date only passports issued by the separate jurisdictions will be accepted.
- 14. From 2002 paragraph 8 of the Nationality, Immigration and Asylum Act 2002 amended paragraph 3(1)(b) of Schedule 2 to the British Nationality Act 1981 (application by person born in United Kingdom or overseas territory for registration as citizen: age requirement) changing the age requirement from between 10 and 22 years to under 22 years.

General

Statistics for the years 1962-1983 were published annually in "Statistics of persons acquiring Citizenship of the United Kingdom and Colonies" (for 1962-77), "Tables of persons acquiring Citizenship of the United Kingdom and Colonies" (for 1978-82) and "Tables of persons acquiring British Citizenship" (for 1983), all of which are available from The Stationery Office. Statistics for 1984 and subsequent years were published in the relevant annual Statistical Bulletin.

Summaries of much of this data are available in the supplementary tables published along with this bulletin.

RESEARCH DEVELOPMENT AND STATISTICS (RDS) MISSION STATEMENT

RDS staff are part of the Home Office. They work closely with front-line staff and policy makers. The Home Office Chief Scientific Advisor, who is also Director of RDS, oversees professional development for RDS teams, quality assurance and strategic R&D issues.

The Home Office's purpose is to work together to protect the public. This is the guiding principle for Home Office policies to counter terrorism, cut crime, provide effective policing, secure our borders and protect personal identity.

Part of the remit of RDS staff is to provide Home Office National Statistics. These statistics inform Parliament and the members of the public about the state of the nation and provide a window on the work and performance of government, allowing the impact of government policies and actions to be assessed.

Therefore -

Research Development and Statistics in the Home Office improves policy making, decision taking and practice in support of the Home Office purpose and aims, to provide the public and Parliament with information necessary for informed debate and to publish information for future use.

ISBN: 978 1 84987 219 5